

either by the cleavage of silicon-carbon ring bond of intermediate oxasilacyclopropane followed by the rupture of carbon-oxygen bond, or by $[3 \rightarrow 2 + 1]$ cycloelimination to give a primarily phenylmethylcarbene, which rearranges to styrene.¹⁸ The resulting dimethylsilanone could react with dimethyldimethoxysilane to give tetramethyldimethoxysiloxane.19.20

In summary the present work demonstrates that silvlene could attack on carbonyl to produce oxasilacyclopropane. Thermal cleavage of the silicon-carbon ring bond of oxasilacyclopropane gives a 1,3 diradical or zwitterion which may undergo either intramolecular hydrogen abstraction or addition to the π bond of aromatic ring. The deoxygenation of carbonyl compounds also occurs to give the carbenes.

References and Notes

- (1) D. Seyferth, J. Organomet. Chem., 100, 237 (1975).
- P. D. Molière and R. Hoffmann, J. Am. Chem. Soc., 97, 3680 (1975).
 M. Ishikawa and M. Kumada, J. Organomet. Chem., 81, C3 (1974).

- M. Brinkawa and W. P. Weber, *Tetrahedron Lett.*, 4033 (1964).
 S. Skell and E. J. Gokdstein, *J. Am. Chem. Soc.*, 86, 1442 (1964).
 R. Lambert, Jr. and D. Seyferth, *J. Am. Chem. Soc.*, 94, 9246 (1972)
- (7) D. Seyferth, D. C. Annarelli, and S. C. Vick, J. Am. Chem. Soc., 98, 6382
- (1976)
- (8) R. T. Conlin and P. P. Gaspar, J. Am. Chem. Soc., 98, 3715 (1976).
 (9) W. H. Atwell and D. R. Weyenberg, J. Am. Chem. Soc., 90, 3438
- (1968).
- (10) T. J. Barton and J. A. Kilgour, J. Am. Chem. Soc., 98, 7746 (1976).
 (11) W. Ando, A. Sekiguchi, and T. Migita, J. Am. Chem. Soc., 97, 7159 (1975).
- (12) O. F. Zeck, Y. Y. Su, G. P. Gennaro, and N. Y. Tang, J. Am. Chem. Soc., 96, 5967 (1974).
- (13) R. T. Conlin and P. P. Gaspar, J. Am. Chem. Soc., 98, 868 (1976).
- (14) L. E. Gusel'nikov, N. S. Nametkin, and V. M. Vdovin, Acc. Chem. Res., 8, 18 (1975).
- D. R. Weyenberg and W. H. Atwell, Pure Appl. Chem., 19, 343 (1969).
- Silyl enol ethers were obtained in the reaction of silylene generated pho-tochemically with carbonyl compounds: M. Ishikawa, K. Nakagawa, and (16)M. Kumada, private communication.
- (17) P. W. Owen and P. S. Skell, Tetrahedron Lett., 1807 (1972).
- (18) G. W. Griffin and N. R. Bertoniere in "Carbenes", M. Jrons, Jr., and R. A. Moss, Ed., Wiley, New York, N.Y., 1973, p 305.
- C. M. Golino, R. D. Bush, and L. H. Sommer, J. Am. Chem. Soc., 97, 7371 (19) (1975).
- (20) P. Valkovich and W. P. Weber, J. Organomet. Chem., 99, 231 В. (1975).

Wataru Ando,* Masayuki Ikeno, Akira Sekiguchi

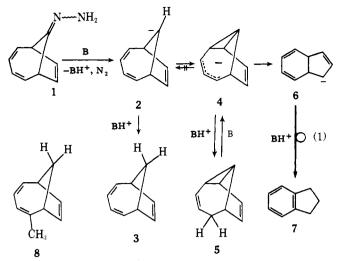
Department of Chemistry, The University of Tsukuba Niiharigun, Ibaraki 300-31, Japan Received May 20, 1977

Surprises in Base-Catalyzed Decompositions of Bicyclo[4.2.1]nona-2,4,7-trien-9-one Hydrazone

Sir:

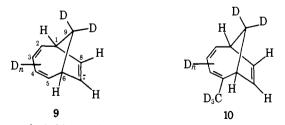
Bicyclo [4.2.1] nona-2,4,7-trien-9-one hydrazone (1) is converted by aqueous sodium hydroxide/diethylene glycol at reflux and then at 210 °C to tricyclo[6.1.0.04,9]nona-2,6-diene (5, homosemibullvalene; 95%).¹ This excellent synthesis of 5 is presumed¹ to involve Wolff-Kishner conversion² of 1 to the bicyclo[4.2.1]nona-2,4,7-trien-9-yl anion (2), a supposed bicycloaromatic carbanion,³ and then the tricyclo[6.1.0.0^{4,9}]nona-2,6-dien-5-yl anion (4, homosemibullvalenyl anion) which protonates to 5 (eq 1). We now communicate further study of decomposition of 1 in the presence of bases because the system is replete with significant surprises.

In the present investigations in which repetition of the prior

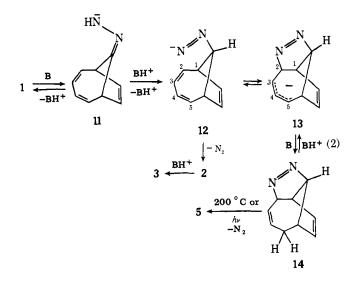


work¹ was attempted, reaction of 1 with aqueous potassium hydroxide/diethylene glycol at reflux to 210 °C is observed to give bicyclo[4.2.1]nona-2,4,7-triene (3, 7%) along with 5 (93%).^{4a} In subsequent experiments in which enhanced partitioning of 2 to 3 during decomposition of 1 at lower temperatures was the presumed mechanistic objective, potassium tert-butoxide/tert-butylalcohol (2 equiv)/dimethyl sulfoxide at 74 °C is found to convert 1 to 3 (>69%)⁵ and 5 is not obtained.^{4a} When added *tert*-butyl alcohol is absent, however, conversion of 1 to 3 is lowered and 2-methylbicyclo[4.2.1]nona-2,4,7-triene (8, 10%) is formed.^{4a,6a} During the above reactions of 1, 5 is not isomerized to 3;4b potassium tert-butoxide/tert-butyl alcohol/dimethyl sulfoxide however does rearrange 5 slowly to indan (7) at 74 °C, presumably via 47 and then the dihydroindenyl anion (6). Potassium tert-butoxide/ tert-butyl alcohol/dimethyl sulfoxide does not convert 3 nor 5 to 8 nor effect methylation of 1 prior to development of the reduction processes.

Base-catalyzed decompositions of 1 were then investigated to explain the product differences when the reactions are effected with different bases in dimethyl sulfoxide and in diethylene glycol. Upon determining that potassium tert-butoxide (1 equiv)/tert-butyl alcohol-O-d does not exchange deuterium into triene 3 at 74 °C,8 it was of interest to demonstrate the intermediacy of anion 2 in the reduction systems of 1 by deuterium capture at C₉. Bicyclo[4.2.1]nona-2,4,7trien-9-one hydrazone- $N-d_2^9$ containing 20% 1 does react with potassium tert-butoxide/tert-butyl alcohol-O-d/dimethyl sulfoxide-d₆ at 74 °C to give bicyclo[4.2.1]nona-2,4,7-triene (9) with $\sim 100\%$ deuterium incorporation at c₉ and no deute-

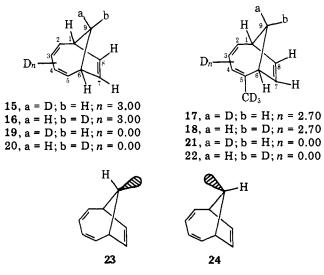


rium at the bridgehead positions (C_1 and C_6).^{6b} It was of great surprise, however, that 9 forms with $\sim 80\%$ exchange (3.20 D) on its C_2-C_5 diene bridge and with none on C_7-C_8 .^{6b} Similar results are obtained for methyltriene 10 with the minor difference that exchange of its diene hydrogens is $\sim 83\%$ (2.50 D).^{4b} Deuterium exchange into the diene bridge of 1 by potassium tert-butoxide/tert-butyl alcohol-O-d/dimethyl sulfoxide-d₆ at 74 °C prior to the supposed Wolff-Kishner reactions could not be determined because of the rapid disappearance of the hydrazone under the conditions. BicycloSearch was then initiated for intermediates in the basecatalyzed reactions of 1 responsible for exchange of the protons of only the diene bridges during formation of 9 and 10. Surprisingly, bicyclo[4.2.1]nona-2,4,7-trien-9-one¹⁰ reacts with hydrazine hydrate/potassium hydroxide/ethylene glycol at 100-120 °C for 2 h and then extractive workup (not distillation) with petroleum ether gives 2,3-diazatricyclo[6.3.0.0^{4,11}]undeca-2,5,9-triene (14, \gg 75%; mp 130-135 °C) as a readily isolable product,^{5,11} presumably via 11-13 (eq 2). Involvement of 14 as a major intermediate in base-catalyzed decompositions of 1 in dimethyl sulfoxide is also demonstrable by following the reactions in their early stages by thin layer chromatography.



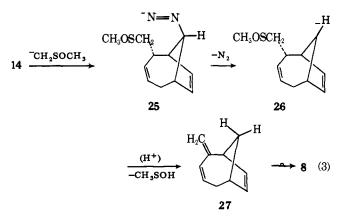
Pyrazoline 14 is stable to potassium hydroxide in diethylene glycol up to 180 °C. In the absence of potassium hydroxide, 14 extrudes nitrogen in diethylene glycol at \sim 200 °C (30 min) to give 5 (\sim 100%). These experiments thus raise the question that formation and thermal decomposition of 14 is a source of 5 in reactions of 1 in either sodium or potassium hydroxide/ diethylene glycol at ~200 °C. Further, 14 photolyzes (Hanovia medium pressure lamp through Pyrex) in pentane to 5 (100%).⁵ Pyrazoline 14, however, decomposes in potassium tert-butoxide/tert-butyl alcohol/dimethyl sulfoxide at 74 °C to 3 (75%) and 8 (20%); 3 presumably arises from 13, 12, loss of nitrogen, and then protonation of 2. These results are essentially identical with that for reduction of 1 in the potassium dimsyl environment and provide strong support that 14 is an intermediate in the base-catalyzed decompositions of 1 as presently described.

Of additional note is that 14 reacts with potassium tertbutoxide/tert-butyl alcohol-O-d/dimethyl sulfoxide- d_6 at 30 °C (14 h) to give bicyclotrienes 15-16 (81%) and methylbicyclotrienes (17-18 (18%) with about one deuterium at C₉ (the ratios of 15/16 and 17/18 are 1.66 and 1.25, respectively) and extensive exchange (3.00 D for 15-16 and 2.70 D for 17-18) of the C₂-C₅ protons.^{6b} The selective exchange of diene protons to form 15-16 is thus similar to that in Wolff-Kishner reactions of 1. For transfer of three deuteriums into the diene bridges of 15-16, 13 apparently exchanges at C₅ and/or C₃, 12 undergoes reversible ring closures at C₂ and C₅, and deuterium is incorporated at C₂ and/or C₄. Further, 14 is converted at 30 °C (20 min) by sodium dimsyl- d_5 /dimethyl



sulfoxide- d_6 to bicyclotrienes 19-20 (30%) with about one deuterium at C₉ (the ratio of 19/20 is 1.61) and none in the C_2-C_5 bridge and to methylbicyclotrienes 21-22 (60%) with about one deuterium at C_9 (the ratio of 21/22 is 1.50) and no deuterium at C₂-C₅.^{6b} Sodium dimsyl-d₅/dimethyl sulfoxide- d_6 , a much stronger and more aprotic base than potassium *tert*-butoxide/*tert*-butyl alcohol-O-d/dimethyl sulfoxide- d_6 , apparently does not allow deuterium exchange into 13 and its enantiomer as derived by cyclization of 12 at C₅. Finally deuterium at C₉ in 15-16 and 19-20 is strong evidence for generation of deuterated analogues of 2 though the mechanism of formation of 2 is quite different from that initially presumed (eq 1).¹ On the basis of steric effects 2 is expected to deuterate preferentially from the anti direction as 23. The fact, however, is otherwise in that the ratios of 15/16 and 19/20 are >1.6 and thus are consistent with the proposition that 24 experiences favorable syn bishomoaromatic (6π) interaction with its C₂-C₅ diene segment.¹² The extent and significance of the delocalization in 2 remain yet, however, as important mechanistic questions.3,8

There is some insight into the origins of methylbicyclononatriene 8 and its deuterated analogues 17-18 and 21-22. Thus 8 may be formed (eq 3) by displacement of 14 with dimsyl



anion, loss of nitrogen from 25 to give 26 which undergoes protonation and elimination of methanesulfenic acid, and then isomerization of 27. Base-catalyzed and appropriate deuterium exchange reactions of the 14-13-12 system and then displacement et cetera as for dimsyl anion and 14 rationalize formation of 17-18 and 21-22.

Acknowledgments. We gratefully acknowledge support of this research by the National Science Foundation and the Stauffer Chemical Co.

References and Notes

- M. Sakai, D. L. Harris, and S. Winstein, J. Chem. Soc., Chem. Commun., 861 (1972).
- (2) The mechanistic details of Wolff–Kishner reactions of hydrazones and previous complications therein have been summarized excellently by H. H. Szmant, Angew. Chem., Int. Ed. Engl., 7, 120 (1968), and by H. House, "Modern Synthetic Methods", 2nd ed, W. A. Benjamin, Menlo Park, Calif., 1972, p 228–239.
- (3) M. J. Goldstein and R. Hoffmann, J. Am. Chem. Soc., 93, 6193 (1971), and references therein.
- (4) (a) These initial experiments were conducted by D. C. Sanders, Ph.D. Dissertation, The Ohio State University, 1972. (b) All subsequent research was carried out by T. V. Rajan Babu, Ph.D. Dissertation, The Ohio State University, 1976.
- (5) The method summarized is superior for preparing the indicated product.
 (6) (a) All new compounds are of proper analysis and mass, NMR, and IR spectra.
 (b) Deuterated derivatives were assigned by NMR and mass
- spectral methods. The proton contents at C_2-C_5 , C_7-C_8 , and C_9 in **9** and **10** were determined by NMR integration relative to that at C_1 and C_6 . (7) Wolff-Kishner reaction of tricyclo[6.1.0.0^{4,9}]nona-2,6-dien-5-one (ho-
- mosemibullvalenone) with potassium hydroxide/hydrazine/diethylene glycol at reflux (210 °C) yields 5 (95%) presumably via kinetic capture of 4;^{4b} 3 was not detected.
- (8) (a) The resistance of conversion of 3 to 2 is further revealed by the observation that reaction of 3 with lithium cyclohexylamide in cyclohexylamine-*N-d*₂ gives recovered triene with 89% deuterium on the monoene, 55% on the diene, and 0% at the C₉ positions. (b) A similar result has been reported by R. R. Boettcher, Ph.D. Dissertation, University of Wisconsin, Madison, Wis., 1970.
- (9) Prepared with ~80% deuterium incorporation by treatment of bicyclo [4.2.1]nona-2,4,7-trien-9-one hydrazone with excess deuterium oxide in methylene chloride.
- (10) T. A. Antkowiak, D. C. Sanders, G. B. Trimitsis, J. B. Press, and H. Shechter, J. Am. Chem. Soc., 94, 3366 (1972).
- (11) (a) It has been previously observed that Wolff-Kishner reduction of bicyclo[4.2.2]deca-2.4,9-trien-7-one by hydrazine/potassium hydroxide/ ethylene glycol fails to produce bicyclo[4.2.2]deca-2,4,7-triene.^{11b} Under these conditions the decatrienone is converted to 2,3-diazatricyclo[6.3.1.0^{4,11}]dodeca-2,5,9-triene.^{11b} (b) J. B. Press and H. Shechter, J. Org. Chem., 40, 2446 (1975). (c) NOTE ADDED IN PROF. After submittal of this manuscript, M. Kato, T. Chikamoto, and T. Miwa, Buil. Chem. Soc. Jpn., 50 (5), 1082 (1977), reported that benzo[7,8]bicyclo[4.2.1.]nona-2,4,7-trien-9-one hydrazone reacts with potassium tert-butoxide/dimethyl sulfoxide to give 9,10-diazabenzo[2,3]tricyclo[6.3.0.0^{4,11}]undeca-2,6,9-triene which pyrolyzes at 180°C or photolyzes with a high pressure lamp to yield benzo[6,7]tricyclo[6.1.0.0^{4,9}]nona-2,6-diene. These transformations are thus formally analogous to the conversions of 1 to 14 and then 5 in the present communication.
- (12) For related experiments and theory, see J. K. Stille and K. N. Sannes, J. Am. Chem. Soc., 94, 8489 (1972), and references therein.

T. V. Rajan Babu, D. C. Sanders, H. Shechter*

Department of Chemistry, The Ohio State University Columbus, Ohio 43210 Received April 6, 1977

In Support of Anionic Hyperconjugation. The Versatile Methyl Group

Sir:

The direction of secondary isotope effects on the rates of solvolytic reactions proceeding through carbocationic transition states¹ and on gas phase equilibria involving stable carbocations² has been ascribed to hyperconjugation. In the language of perturbation molecular orbital theory,³ interaction of the highest filled, π symmetry, orbital on a methyl (CD₃) group with the vacant p function at C⁺ results not only in net energetic stabilization but also in significant charge reorganization. Specifically, electron density is removed from the methyl CH linkages, resulting in their weakening. The associated reduction in CH stretching force constants leads directly to the observed kinetic and thermodynamic preference for formation of the light cation.⁴

In this communication we present experimental and theoretical evidence in support of the notion that hyperconjugative factors are also operative in the interaction of anionic centers with alkyl substituents. Our data have led us to conclude that a methyl group attached to a center of negative charge may

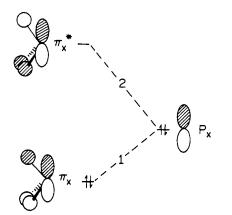


Figure 1. Interaction of a methyl group with the lone pair on an anionic center.

act as an electron acceptor. Furthermore, they indicate that the intrinsic electron-withdrawing ability of a methyl group is comparable with, if not greater than, its ability to donate charge in those instances where it is attached to an electrondeficient center.

We have determined by pulsed ion cyclotron resonance spectroscopy⁵ the free energies of the proton transfer equilibria 1, 2, and 3

$$CD_3NH^- + CH_3NH_2 \rightleftharpoons CD_3NH_2 + CH_3NH^- \quad (1)$$
$$\Delta G^\circ = -0.37 \pm 0.08 \text{ kcal/mol}^{6,7}$$

$$CD_{3}O^{-} + CH_{3}OH \Longrightarrow CD_{3}OH + CH_{3}O^{-}$$
(2)

$$\Delta G^{\circ} = -0.50 \pm 0.10 \text{ kcal/mol}^6$$

$$CD_{3}S^{-} + CH_{3}SH \rightleftharpoons CD_{3}SH + CH_{3}S^{-}$$
(3)

 $\Delta G^{\circ} = -0.30 \pm 0.08 \text{ kcal/mol}^6$

involving formation, in the gas phase, of the methylamino, methoxy, and thiomethoxy anions. In all three cases equilibrium lies to the right (i.e., favors the formation of the light ion), the same preference which has been observed thermodynamically² and kinetically¹ for processes leading to the buildup of positive charge adjacent to a methyl probe (e.g., reaction 4).²

$$(CD_3)_3C^+ + (CH_3)_3CCl \Rightarrow (CD_3)_3CCl + (CH_3)_3C^+$$
 (4)
 $\Delta G^\circ (\text{per } CD_3) = -0.12 \pm 0.05 \text{ kcal/mol}^6$

The preferences are also in the same direction, but of far greater magnitude, than secondary effects noted kinetically in solution for reactions leading through what are suspected to be anionic transition states.⁸

The observed isotope effects may be rationalized using the perturbation molecular orbital theory.³ Interaction of a methyl group with the lone pair on an anionic center to which it is attached through the σ system is describable in terms of stabilizing and destabilizing components (Figure 1). The fourelectron term, 1, involving interaction of the methyl π orbital and the lone pair at the anion center, results in net energetic destabilization. Both functions are fully occupied, and little if any redistribution of electron density is to be expected. Significant charge reorganization is to be anticipated as a result of the stabilizing two-electron interaction, 2. Specifically, electron density is shifted away from the nonbonded lone pair at the anion center and directed into a CH antibonding orbital on methyl. As a result the CH bonds should weaken giving rise to the observed isotopic preference for formation of the light anion.

Ab initio molecular orbital calculations at the minimal basis STO-3G level^{9,10} concur with the conclusions of the simple